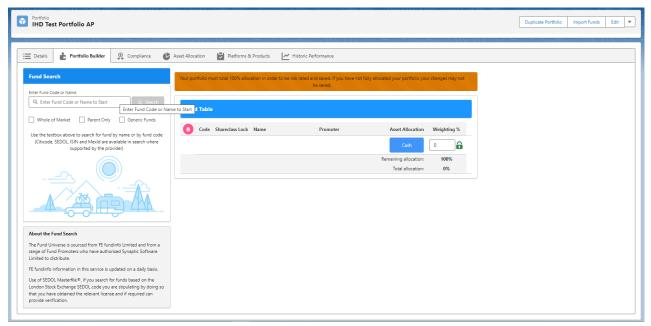
In-House Discretionary - Funds

Last Modified on 19/10/2023 12:55 pm BST

This article is a continuation of In-House Discretionary - Create a Portfolio

Add funds through the fund search box:

(Your portfolio must total 100% allocation in order to be risk rated and saved. If you have not fully allocated your portfolio your changes may not be saved)



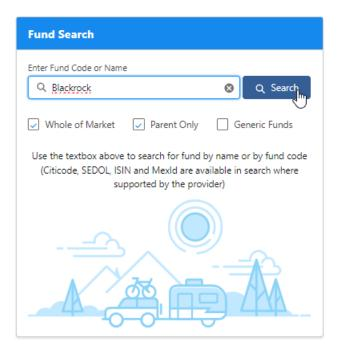
You can search by fund name, citicode, sedol, ISIN and Mexid. If using an active Fund List, you may have to enable Whole of Market to search the full fund database:

Fund Search							
Enter Fund Code or Name Q. DAZ7 Q. Search							
Whole of Market Parent Only Generic Funds							
Use the textbox above to search for fund by name or by fund code (Citicode, SEDOL, ISIN and MexId are available in search where supported by the provider)							

Whole of Market



Tick **Parent Only** to return the primary funds. Leave unticked to return all funds including Parent/Child funds.



Fund Search Enter Fund Code or Name 8 Q Search Q Blackrock ✓ Whole of Market ✓ Parent Only Generic Funds (ex Insight DTR) Blackrock Diversified Dynamic Grow... +Aegon/Scottish Equitable • Mixed Asset - Flexible (ex Insight DTR) Blackrock Diversified Dynamic Grow... + Aegon/Scottish Equitable • Mixed Asset - Flexible (exNT) BlackRock Aquila Consensus SC Pn +Aegon/Scottish Equitable • Mixed Asset - Aggressive 5forLife BlackRock Tracker 1 (not available for new in... +Monument Insurance • Mixed Asset - Cautious 5forLife BlackRock Tracker 2 (not available for new in... + Monument Insurance • Mixed Asset - Balanced 5forLife BlackRock Tracker 3 (not available for new in... +Monument Insurance • Mixed Asset - Balanced Aegon (ex NT) BlackRock 50/50 Bond & Equity Pn +Aegon/Scottish Equitable • Mixed Asset - Balanced Aegon (ex NT) BlackRock 50/50 Global Equity Pn + Aegon/Scottish Equitable • Equity - International Ŧ According NITA Plack Pools Concondus Dn ſ

Click on the + to add the fund to the portfolio:

Fund S	learch
Enter Fun	d Code or Name
Q Bla	ckrock 😵 Q Search
🖌 Who	ele of Market 🔽 Parent Only 🗌 Generic Funds
+	Aegon BlackRock 30/70 Global Equity Index (BLK) P Aegon/Scottish Equitable • Equity - International
+	Aegon BlackRock 40/60 Global Equity Index (BLK) P Aegon/Scottish Equitable • Equity - International
+	Aegon BlackRock 40/60 Global Equity Tracker (ARC) Aegon/Scottish Equitable • Equity - International
+	Aegon BlackRock 40/60 Global Equity Tracker Lifesty Aegon/Scottish Equitable • Equity - International
+	Aegon BlackRock 40/60 Global Equity Tracker Lifesty Aegon/Scottish Equitable • Equity - International
+	Aegon BlackRock 40/60 Global Equity Tracker Pn Aegon/Scottish Equitable • Equity - International
+	Aegon BlackRock 50/50 Equity and Bond Tracker (A Aegon/Scottish Equitable • Mixed Asset - Balanced
+	Aegon BlackRock 50/50 Equity and Bond Tracker Lif Aegon/Scottish Equitable • Mixed Asset - Balanced

Fund Search
Enter Fund Code or Name
Q Blackrock Q Search
✓ Whole of Market ✓ Parent Only
Aegon BlackRock 30/70 Global Equity Index (BLK) P Aegon/Scottish Equitable • Equity - International
Aegon BlackRock 40/60 Global Equity Index (BLK) P Aegon/Scottish Equitable • Equity - International
Aegon BlackRock 40/60 Global Equity Tracker (ARC) Aegon/Scottish Equitable • Equity - International
Aegon BlackRock 40/60 Global Equity Tracker Lifesty Aegon/Scottish Equitable • Equity - International
Aegon BlackRock 40/60 Global Equity Tracker Lifesty Aegon/Scottish Equitable • Equity - International
Aegon BlackRock 40/60 Global Equity Tracker Pn Aegon/Scottish Equitable • Equity - International
Aegon BlackRock 50/50 Equity and Bond Tracker (A Aegon/Scottish Equitable • Mixed Asset - Balanced
Aegon BlackRock 50/50 Equity and Bond Tracker Lif Aegon/Scottish Equitable • Mixed Asset - Balanced

Details Portfolio Builder Ocmpliance	Asset Alloc	ation	Platforms & Pro	ducts 🛛 📒 Portfolio Fac	ctsheet 🛛 🗠 Historic Perfo	rmance		
nd Search	Fun	d Table						Portfolio Summary
er Fund Code or Name), Blackrock Ø Q Sea	d 💼	Code	Shareclass Lock	Name	Promoter	Asset Allocation	Weighting %	Risk Profile Category Risk Rating Moderately Cautious 2
Whole of Market 📿 Parent Only 🗌 Generic Fund		00H5	6	Aegon BlackRock 50/50 Equity and Bond Tracker (ARC) Pn	Aegon/Scottish Equitable	0	100	Minimum Gain in any 1 Year -12.1% or -£1,210.00
Aegon BlackRock 30/70 Global Equity Index (BLK) P Aegon/Scottish Equitable • Equity - International	^					Cash	0	Average Gain in any 1 Year 6.99% or £699.00
Aegon BlackRock 40/60 Global Equity Index (BLK) P Aegon/Scottish Equitable • Equity - International						Remaining allocation: Total allocation:	0% 100%	Maximum Gain in any 1 Year 25.38% or £2,538.00
Aegon BlackRock 40/60 Global Equity Tracker (ARC) - Aegon/Scottish Equitable • Equity - International						iotal anocation:	100%	The bar chart displays the minimum, mean and maximum gain
Aegon BlackRock 40/60 Global Equity Tracker Lifesty. Aegon/Scottish Equitable • Equity - International								values as a percentage for the portfolio.
Aegon BlackRock 40/60 Global Equity Tracker Lifesty. Aegon/Scottish Equitable • Equity - International								Min.
Aegon BlackRock 40/60 Global Equity Tracker Pn Aegon/Scottish Equitable • Equity - International								Avg.
Aegon BlackRock 50/50 Equity and Bond Tracker (A Aegon/Scottish Equitable • Mixed Asset - Balanced								Max.
Aegon BlackRock 50/50 Equity and Bond Tracker Lif Aegon/Scottish Equitable • Mixed Asset • Balanced	Ţ							-30 -20 -10 0 10 20 30 Gain

Enter the weighting of each fund. As you fill in the information, the weighting will auto calculate the remaining funds. In the below example, I have changed the weighting of the top fund to 21%:

Ind	Table			F	ind Weightings
	Fund Code	Fund Name	Promoter	Asset Allocation	Weighting %
×	KY9I	Aegon BlackRock 30/70 Equity and Bond Tracker	Aegon/Scottish Equitable	\checkmark	21
×	PE12	Invesco UK Equity High Income (UK) Inc	Invesco Fund Managers Ltd	\checkmark	25
<	P5PJ	Aegon Invesco Pensions European Equity (BLK) Pn H	Aegon/Scottish Equitable	\checkmark	25
<	RU57	FNW Invesco Global Bond	FundsNetwork	\checkmark	25
				Cash	0
				Remaining allocation:	0%
				Total allocation:	100%

Once updated, the weighting is locked – as seen by the green lock icon. The remaining funds have automatically rebalanced to 100%:

und	Table			F	ind Weightir	igs
	Fund Code	Fund Name	Promoter	Asset Allocation	Weightin	ıg %
×	KY9I	Aegon BlackRock 30/70 Equity and Bond Tracker	Aegon/Scottish Equitable	\checkmark	21	î
<	PE12	Invesco UK Equity High Income (UK) Inc	Invesco Fund Managers Ltd	\checkmark	26.33	6
×	Р5РЈ	Aegon Invesco Pensions European Equity (BLK) Pn H	Aegon/Scottish Equitable	\checkmark	26.33	6
<	RU57	FNW Invesco Global Bond	FundsNetwork		26.34	6
				Cash	0	î
				Remaining allocation:	0%	
				Total allocation:	100%	

Work your way through the weightings, until all funds are locked.

If you are unsure of the weightings and would like Portfolio builder to solve it for you, see article Portfolio Builder - Fund Weighting to Risk Category Resolver

Enter any cash in the field below:

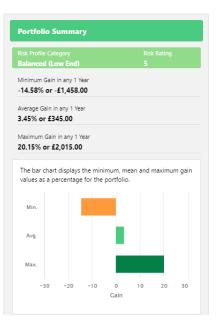
Your portfolio must total 100% allocation in order to be risk rated and saved. If you have not fully allocated your portfolio your changes may not be saved.

	Fund Code	Fund Name	Promoter	Asset Allocation	Weighting	, %
×	KY9I	Aegon BlackRock 30/70 Equity and Bond Tracker	Aegon/Scottish Equitable	\checkmark	21	î
×	PE12	Invesco UK Equity High Income (UK) Inc	Invesco Fund Managers Ltd	\checkmark	23	6
×	P5PJ	Aegon Invesco Pensions European Equity (BLK) Pn H	Aegon/Scottish Equitable	\checkmark	24	0
×	RU57	FNW Invesco Global Bond	FundsNetwork	\checkmark	20	Ô
				Cash	0	6

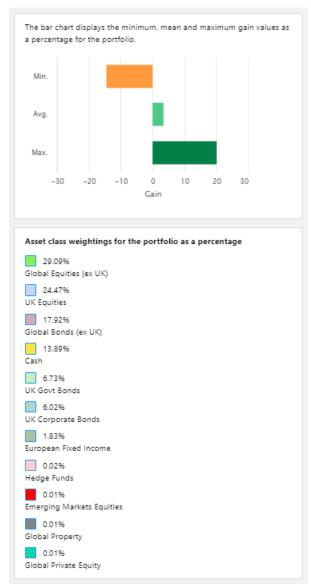
Fund Code	Fund Name	Promoter	Asset Allocation	Weightin	ıg %
KY9I	Aegon BlackRock 30/70 Equity and Bond Tracker	Aegon/Scottish Equitable	\checkmark	21	Î
PE12	Invesco UK Equity High Income (UK) Inc	Invesco Fund Managers Ltd	\checkmark	23	
P5PJ	Aegon Invesco Pensions European Equity (BLK) Pn H	Aegon/Scottish Equitable	\checkmark	24	î
RU57	FNW Invesco Global Bond	FundsNetwork	\bigcirc	20	Ô
			Cash	12	6

Now we have completed the weightings, you will see the Risk Profile Category will update on the right side of the screen, giving you an up-to-date view of the risk category of the funds and weightings.

Fur	nd Code	Fund Name	Promoter	Asset Allocation	Weighti
KYS	91	Aegon BlackRock 30/70 Equity and Bond Tracker	Aegon/Scottish Equitable		21
PE1	12	Invesco UK Equity High Income (UK) Inc	Invesco Fund Managers Ltd	\checkmark	23
P5F	PJ	Aegon Invesco Pensions European Equity (BLK) Pn H	Aegon/Scottish Equitable	\checkmark	24
RU	157	FNW Invesco Global Bond	FundsNetwork	\checkmark	20
				Cash	12
				Remaining allocation:	0%
				Total allocation:	100



You will also see the Min. Mean and Max figures of the portfolio within the asset class breakdown:



In some cases, if a fund has not got the relevant asset allocation data, an administrator is able to override the asset allocation by selecting **Set**

und ⁻	Table				
	Fund Code	Fund Name	Promoter	Asset Allocation	Weighting %
×	E184	Fidelity Global Special Situations Acc	Fidelity International (FIL In	v	100
×	E420	AEGON International Invesco Perpetual Income A	AEGON International	Set Click to or Cash	verride asset alloc
				Remaining allocation: Total allocation:	0% 100%

This will open the **Set override** tab to enter the asset allocation breakdown. Enter the values into the OAA column, as seen below:

etalls	Set Override								
verrlde an A	Asset Allocation								
o override f osition cha		with your Owr	n Asset Allocatior	n (OAA) revlew the	PAA values a	nd then set your own values In the OAA co	olumn to equal 1	.00%. RP Indic	ates the ResultIn
und of the second	Asset Class Name	PAA	OAA	RP		Asset Class Name	PAA	OAA	RP
	Asla Pac (ex Japan) Equities	0	0	0		Hedge Funds	0	0	0
	Cash	0	0	0		High Yield Corporate Bonds UK	0	0	o
	Commodities	0	0	0		Japan Equities	0	0	o
	Emerging Markets Equities	0	0	0		Property	0	30	30
	European Equities	0	0	0		UK Corporate Bonds	0	40	40
	European Fixed Income	0	0	0		UK Equities	0	0	0
	Global Bonds (ex UK)	0	0	0		UK Fixed Income	0	30	o
	Global Equities (ex UK)	0	0	0		UK Govt Bonds	0	0	o
	Global Infrastructure	0	0	0		UK Index Linked	0	0	0
	Global Private Equity	0	0	0		US Equities	0	0	0
	Global Property	0	0	0		US Flxed Income	0	0	0
							ng allocation:	30%	
						Tot	al allocation:	70%	

PAA - Promoter Asset Allocation

OAA - Own Asset Allocation

RP - Resulting Position

Once complete 'Save'.

UK Govt Bonds	0	0	o
UK Index Linked	0	0	o
US Equities	0	0	o
US Fixed Income	0	0	o
	Remaining allocation: Total allocation:	0% 100%	
			Cancel Save

You will see the 'Set' has changed to a blue tick:

	Fund Code	Fund Name	Promoter	Asset Allocation	Weightin	ig %
×	E184	Fidelity Global Special Situations Acc	Fidelity International (FIL In	v	50	6
×	E420	AEGON International Invesco Perpetual Income A	AEGON International	 	50	6
				Cash	0	6

The data on the right side will only generate if the portfolio totals 100%

The portfolio does not need to be saved. As long as you have clicked away from any amendments you have made, it will save automatically.

Further details of the portfolio can be found in the **Compliance** tab. This includes a compliance summary, an efficient frontier & asset allocation graph. More information can be found in the article:

In-House Discretionary - Compliance Tab