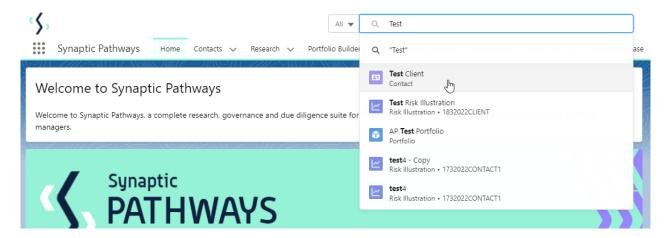
Creating a Generic Holding

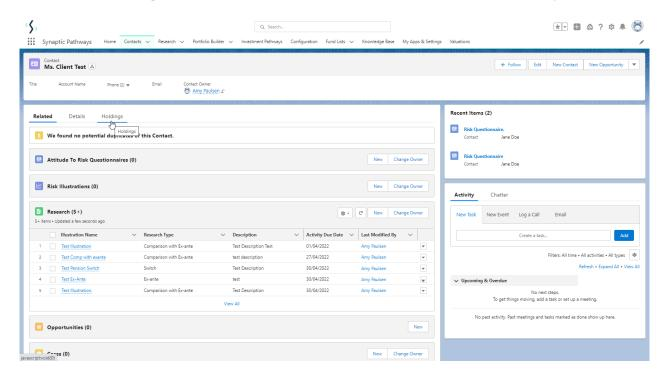
Last Modified on 20/06/2022 12:17 pm BST

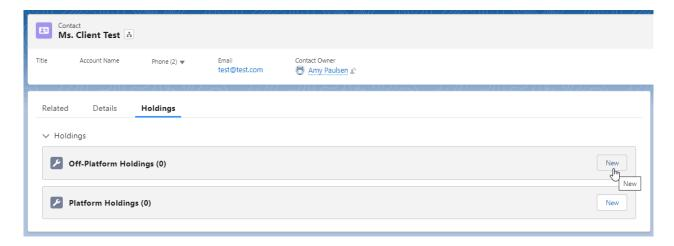
Create a New Contact or load an existing record:



This will open the contact record.

Click into the **Holdings** tab and click **New** under the Off-Platform or Platform Holdings area:



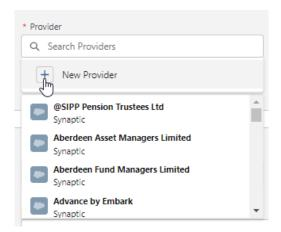


As we are creating a generic holding, the provider/product is not available on our database. You are able to create a new provider and product which can be used throughout the Pathways system.

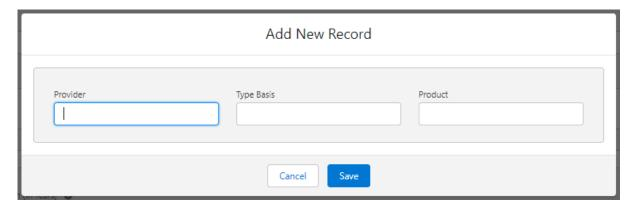
Click into the provider field:

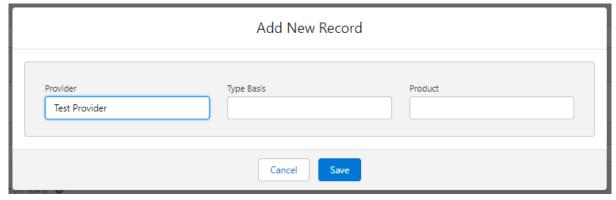
	Add Hol	<u> </u>	
reate a holding, choose the holding type, select pla er the holding details manually.			
,			
* Provider	* Type Basis	* Product	
Q Search Providers	Q. Search Type Basis	Q Search Products	
+ New Provider			
@SIPP Pension Trustees Ltd Synaptic	A		
Aberdeen Asset Managers Limited Synaptic	g.,		
Aberdeen Fund Managers Limited Synaptic	Status Select an Option	Contract Reference ▼	
Advance by Embark Synaptic	•		
5,000			
*Enter Remaining Term (In Years)			
		Rolling Term	
*Start Date	Er	nd Date	
	iii		m
Review Date	Si	urrender/Transfer Value	
	30	mendery manufact value	

Click + New Provider

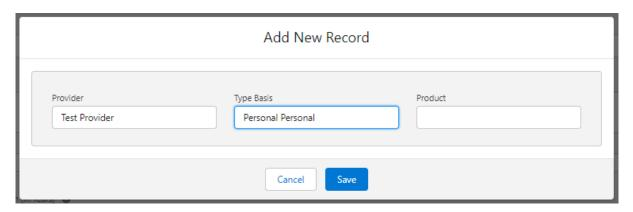


Complete the **Provider** field:

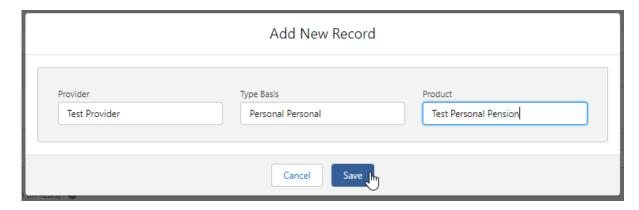




Type Basis

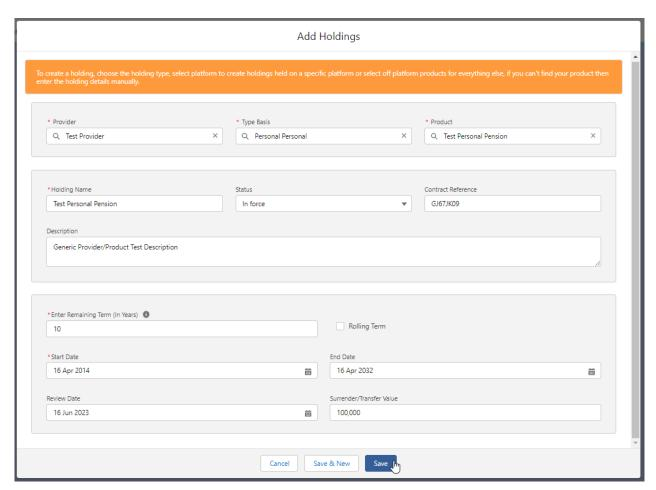


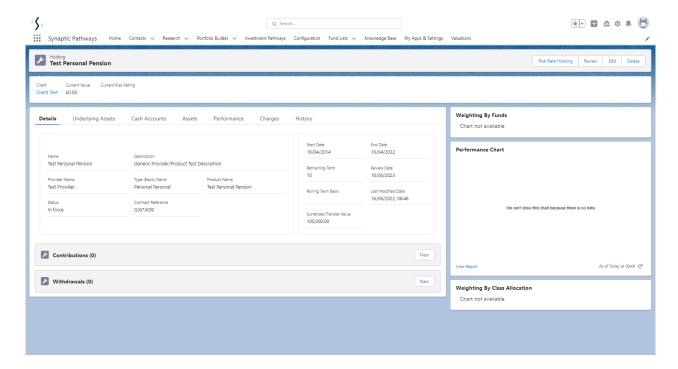
Product and Save:



This will populate the details in the **Add Holding** screen.

Complete the remaining fields before clicking Save





For more information on Generic Holdings, see the next article Generic Holdings - Contributions